

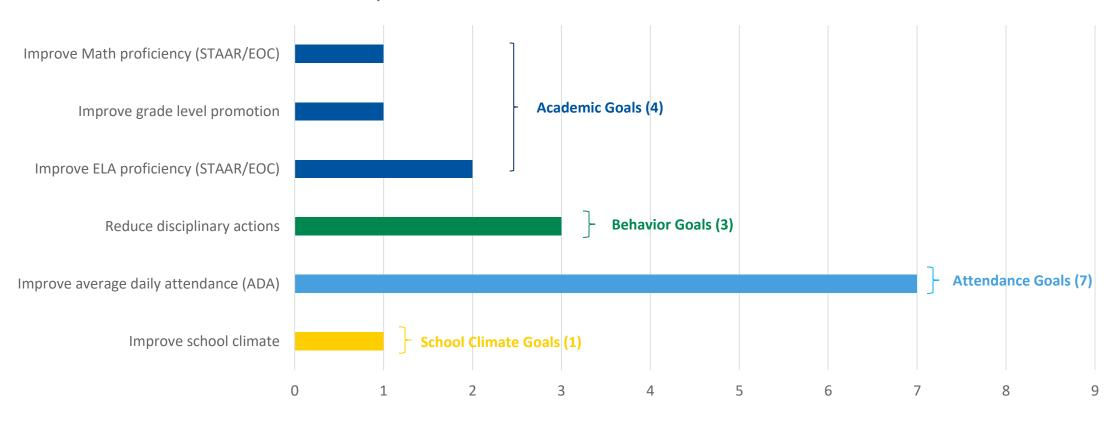
Quick Facts: Crandall ISD

Quick Facts	2022-2023 AY	2023-24 to date	Comparison to date
Campuses Served	7	8	-
Total Students Served	5,367	4,280	Currently, at 80% of the number of students served last year.
via individual / group services	640	463	at 72% of last year's students receiving individual / group services.
via school-wide services	4,727	3,817	at 81% of last year's students receiving school-wide services.
Individual / group service hours provided	4,128.25	1,853.5	Currently, at 45% of service hours provided last year.
Home Visits	132	61	Currently, at 46% of Home Visits from last year.



Joint Campus Goals for 2023-2024

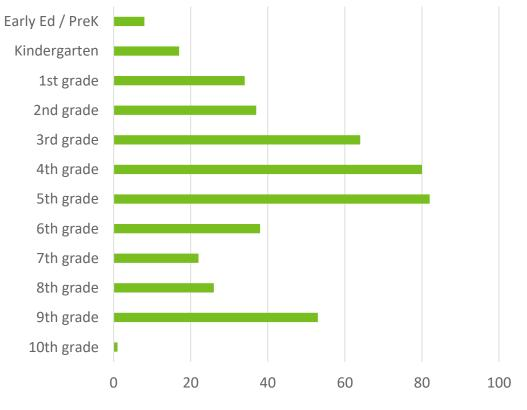
of Campuses with Each Joint Goal Selected





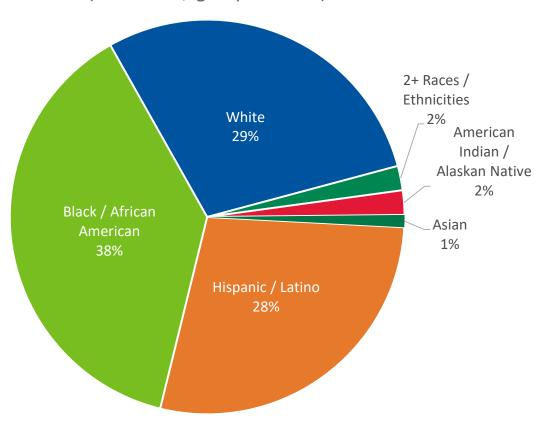
Student Demographics: 2023-24 AY

Students Served by Grade (individual / group services)



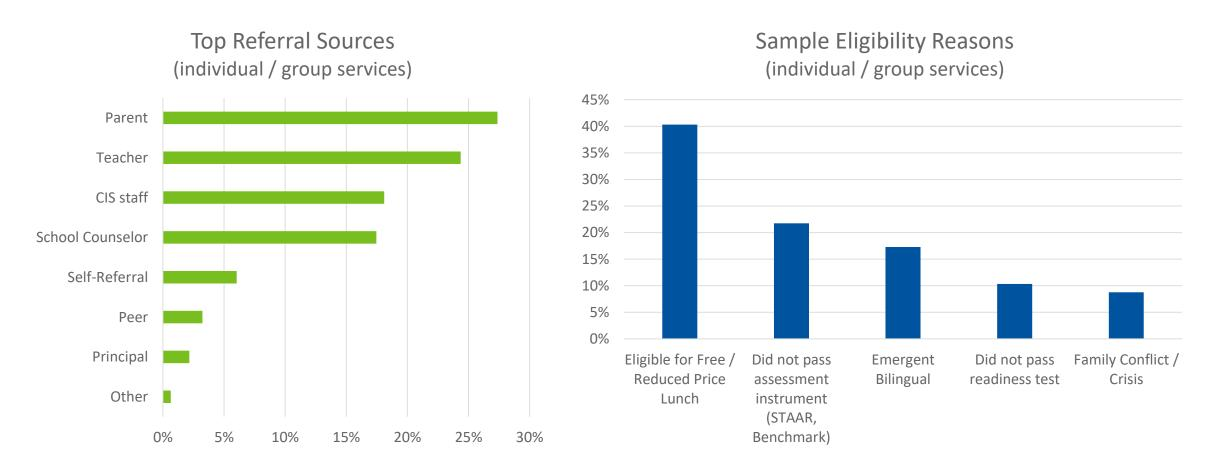
Female: 53% Male: 47%

Student Race/Ethnicity (individual / group services)





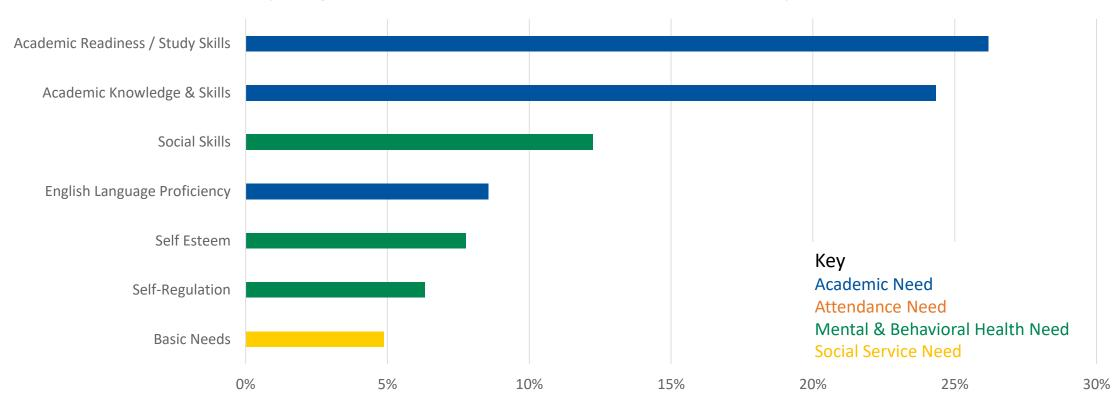
Referrals & Eligibility: 2023-2024 AY





Student Needs: 2023-2024 AY





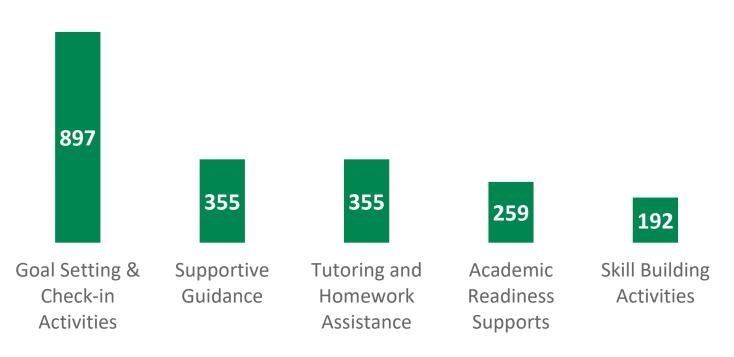


Services Provided to Date: 2023-2024 AY

29 school-wide services have been provided to date by our Site Coordinators

9 clinical supports have been initiated with our Clinical Mental Health team in the format of either Incident Reports or Clinical Consultations

of Services Delivered by our Site Coordinators for each top Service Area





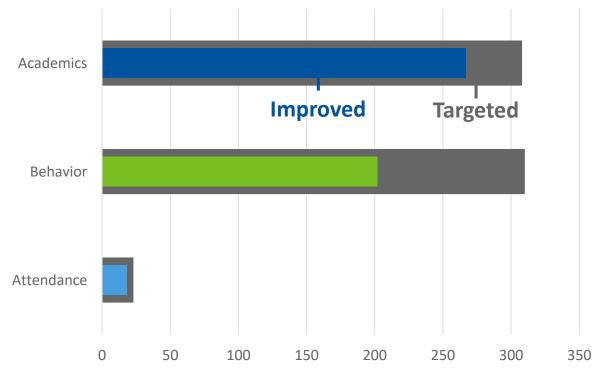
2022-23 Outcomes for Crandall ISD

2023-24 Outcomes to be Calculated by TEA in Summer 2024

87% of case managed student who were targeted for academics improved.

65% of those targeted for behavior improved.

78% of those targeted for attendance improved.



Of Crandall ISD students who completed case management with Communities in Schools Dallas...

- 100% stayed in school
- 100% were promoted to the next grade level



